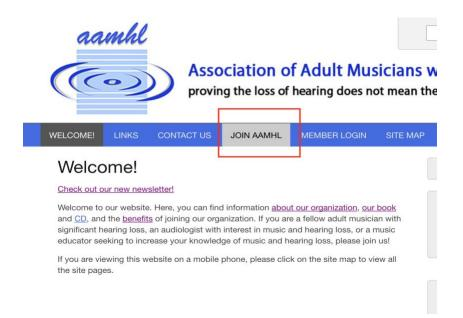
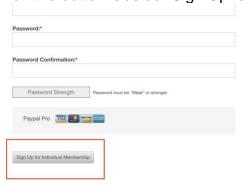
## Instructions for Joining AAMHL and Renewing Your Membership

Below are instructions for joining AAMHL (individual membership).

- 1. Go to the AAMHL website at <a href="https://www.musicianswithhearingloss.org/wp/">https://www.musicianswithhearingloss.org/wp/</a>
- 2. Click on the **Join AAMHL** option at the top of the page.



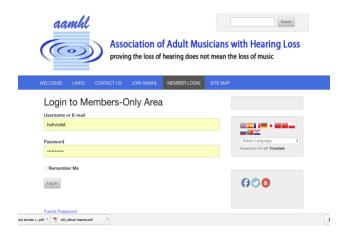
- 3. The system will display a membership form for you to complete. Fill in all the information. Your email address needs to be entered completely in lowercase letters. The email address will be your username. Please note the username and the password in a safe location for future reference.
- 4. Click on the button labeled "Sign Up for Individual Membership"



**5.** The registration form will ask if you want to sign up for a "member update" which we send periodically to our paid members about upcoming events or new

additions to the members-only area. The default box is checked "yes". If you do NOT want to receive the member update, you will need to uncheck the box to opt-out.

- 6. You will be prompted to enter your credit card information. There should be a blank field for you to type in your credit card number and appropriate prompt to type in the expiration date.
- 7. After submitting your credit card information, you will receive a receipt of payment in your inbox.
- 8. To access the Member area, click on Member Login



- 9. Type in your username and password. Click on the Login button.
- 10. After logging in, you should see the following screen. The system should know when your membership expires, and you should receive a reminder that the membership will expire 7 days before it actually expires. Please renew your membership before it expires.

